

Semester	VII	Academic Year	2024 - 2025
Section	Α	Batch	2021-2025

SI.	Course	Name of the	N	%			
No.	Code	Course Coordinator	Total	Appeared	Passed	Passed	
1	21CS71	S71 Prof. Raghu B R		68	67	98.52%	
2	21CS72	Dr. Nirmala C.R.	68	68	68	100%	
	21CS734	Prof. Radhika Patil				1000/	
3	2105754	Prof. Waseem Khan	23	23	23	100%	
	21CS735	Dr. Gangadharppa.S			46	100%	
2103733		Prof. Archana T Chawhan	46	46	40	100 /0	
	21CS743	Dr. Anusha R	14	14	14	100%	
4	21CS744	Prof. Chandrashekhar.M. V	12	12	12	100%	
-	21CS745	Dr. Abdul Razak M S	42	42	42	100%	
	2103743	Prof. Arjun.H					
5	21CV753	Sri. Vagish M	193	193	193	100%	
	21BT753	Prof B T Suresh	09	09	09	100%	

Result Analysis in charge

U HOD, CSE

Principal



Semester	VII	Academic Year	2024 - 2025		
Section	В	Batch	2021-2025		

SI.	Course	Name of the	N	%		
No.	Code	Course Coordinator	Total	Appeared	Passed	Passed
1	21CS71 Dr. Gururaj.T		69	65	64	92.75%
2	21CS72	Prof. Siddesh.A. S	69	69	69	100%
	01/08724	Prof. Radhika Patil			4.4	09.550/
3	21CS734	Prof. Waseem Khan	45	45	44	98.55%
	21CS735	Dr. Gangadharppa.S				
		Prof. Archana T Chawhan	23	23	22	98.55%
	21CS743	Dr. Anusha R	22	22	21	98.55%
4	21CS744	Prof. Chandrashekhar.M. V	13	13	13	100%
-	21CS745	Dr. Abdul Razak M S	35	34	34	100%
	2105745	Prof. Arjun.H				
5	21CV753	Sri. Vagish M	193	193	193	100%
	21BT753 Prof B T Suresh		09	09	09	100%

Result Analysis in charge

HOD, CSE

Principal



Semester	VII	Academic Year	2024 - 2025
Section	С	Batch	2021-2025

SI.	Course	Name of the	N	%		
No.	Code	Course Coordinator	Total	Appeared	Passed	Passed
1	21CS71	Prof. Swetha.G	66	66	63	95.45%
2	21CS72	Prof. Preethi B	66	66	66	100%
21 00 72 4		Prof. Radhika Patil				
3	21CS734	Prof. Waseem Khan	27	27	26	98.55%
	21CS735	Dr. Gangadharappa.S				
	2105755	Prof. Archana T Chawhan	38	38	38	100%
	21CS743	Dr. Anusha R	18	18	18	100%
4	21CS744	Prof. Chandrashekhar.M. V	10	10	10	100%
·	21CS745	Dr. Abdul Razak M S	37	37	37	100%
	2105/45	Prof. Arjun.H				
5	21CV753	Sri. Vagish M	193	193	193	100%
	21BT753	Prof B T Suresh	09	09	09	100%

Result Analysis in charge

HOD, CSE

Principal



Number of Backlog	Number and Percentage of Students having backlogs in					
courses	Section A (Appeared :67)	Section B (Appeared: 69)	Section C (Appeared: 66)	Total (Appeared:202)		
1	1	4	3	8		
2	0	0	0	0		
3	0	2	0	2		
4	0	1	1	2		
5	0	0	0	0		

Result Analysis in charge

p HOD, CSE

Principal



Semester	VII	Academic Year	2024 - 2025	
Section	A, B, C	Batch	2021-2025	

	Number a			
Class Equivalence	Section A (Appeared:67)	Section B (Appeared:69)	Section C (Appeared :66)	Total (Appeared :202)
First Class with Distinction (FCD) if % ≥ 70	52	47	44	143
First Class (FC) if 60 ≤ % <70	13	14	12	39
Second Class (SC) if 50 ≤ % < 60	1	2	6	9
Pass Class (P) if 40 ≤ % ≤ 50	0	0	0	0
Fail	1	6	4	11

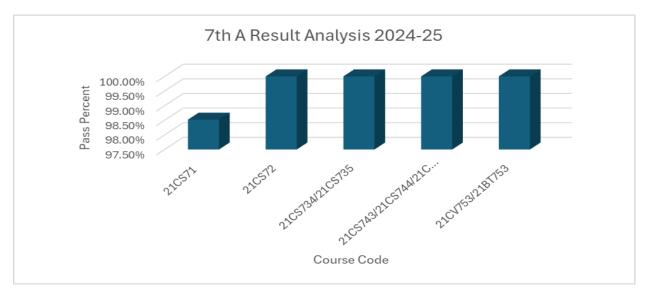
DY Result Analysis in charge

U HOD, CSE

Principal



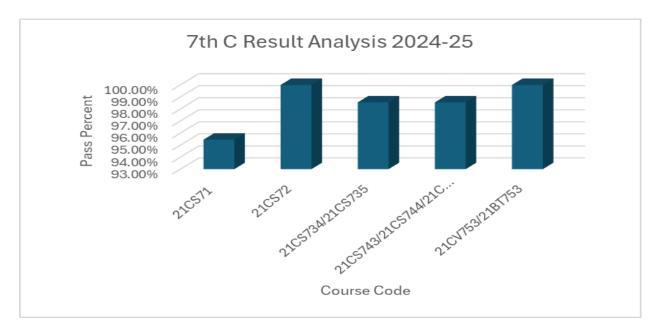
Sl.no	Branch	No. Of Candidates Appeared	Failed	FC	FCD	SC	Pass Percentage
1	CS&E	202	11	39	143	9	94.55%

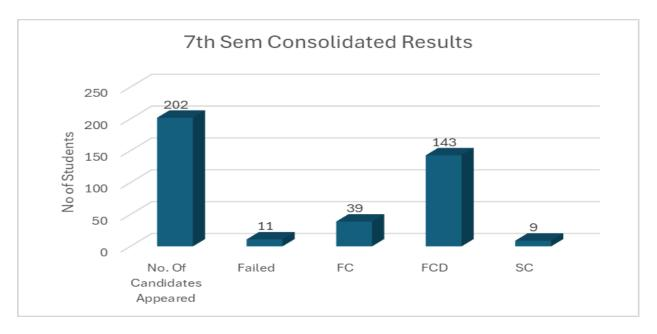




01 esult Analysis P. HOD, CSE Principal in charge







Result Analysis in charge HOD, CSE Principal