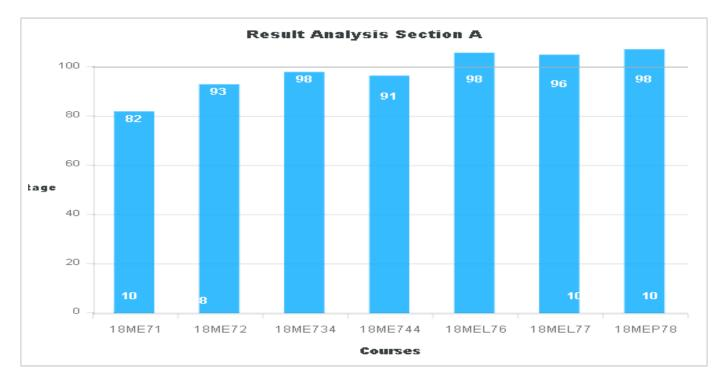


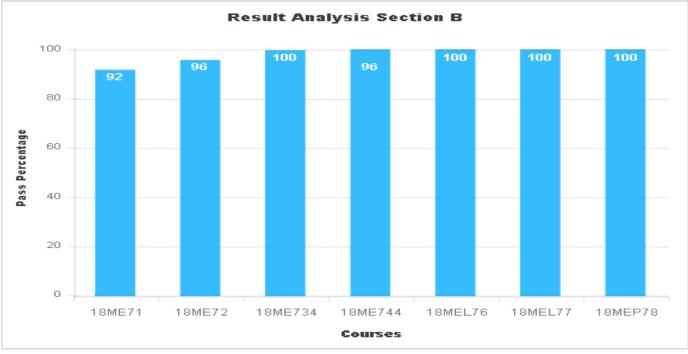
Result Analysis Department Report

Stream : Bachelor Of Engineering		Academic Year : 2023 - 2024						
Program : Mechanical Engineering			Term : 7					
SI No	Course	Faculty Name	Section	Total	Pass	Fail	No-result	Pass (%)
1	18ME71	Vinayaka Patil A B	А	45	37	8	0	82
		Vijaykumar T N	В	49	45	4	0	92
2	18ME72	B S Umesh	A	45	42	3	0	93
		Manjunatha G M	В	49	47	2	0	96
3	18ME734	B Basavaraja	А	45	44	1	0	98
		D E Umesh	В	49	49	0	0	100
4	18ME744	A G Shankarmurthy	А	45	41	4	0	91
		Prashanth S J	В	49	47	2	0	96
5	18MEL76	Ravikumar H N	А	45	44	1	0	98
		Manjunatha G M	В	49	49	0	0	100
6	18MEL77	Ashoka E	A	45	43	2	0	96
		K B Hemanna	В	49	49	0	0	100
7	18MEP78	Vinayaka Patil A B	А	45	44	1	0	98
		Vinayaka Patil A B	В	49	49	0	0	100
8	18CV753		-	73	73	0	0	100
9	18BT751		-	19	18	1	0	95
10	18CS752		-	2	2	0	0	100

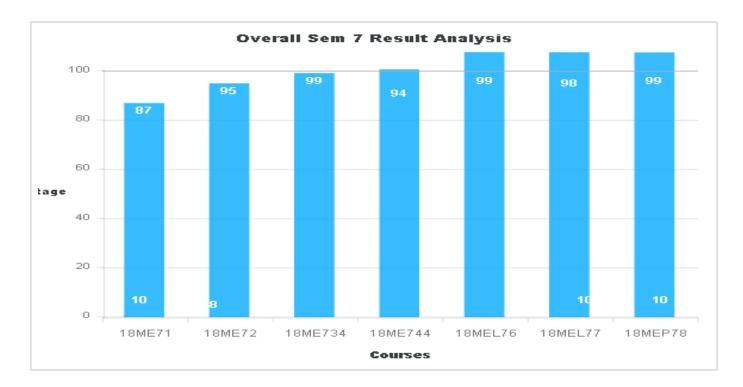
Program Coordinator / HOD











DAAC Coordinator

Program Coordinator / HOD



Result Analysis Department Report

Stream	:	Bachelor Of Engineering	Academic Year	:	2023 - 2024
Program	:	Mechanical Engineering	Term	:	7

Number of Backlog courses	No of Students	Percentage	
0	79	84	
1	7	7	
2	7	7	
3	0	0	
4	0	0	
5	0	0	
6	0	0	
7	0	0	
8	1	1	
9	0	0	

Result Analysis in charge

DAAC Coordinator

Program Coordinator / HOD



Result Analysis Department Report

2023 - 2024

7

Stream	:	Bachelor Of Engineering	Academic Year	:
Program	:	Mechanical Engineering	Term	:

Class Equivalence	Male	Female	Total Students	Percentage	
First Class with Distinction (FCD) % >= 70	55	5	60	64	
First Class (FC) 60<= % >70	19	0	19	20	
Second Class (SC) 50<= % >60	0	0	0	0	
Pass Class (PC) 40<= % >60	0	0	0	0	
Fail	14	0	14	15	